"Family Planning": An Online Evidence-based Course 2022

### **Contraceptive methods Part 1 - Combined hormonal contraceptives**

Raqibat Idris, MBBS, DO, MPH

Geneva Foundation for Medical Education and Research



## **Outline and objectives**

- Description of the method
- Mechanism of action
- •Effectiveness
- Benefits and side effects
- •Eligibility criteria
- Interventions for associated effects

## Methods

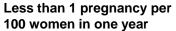
#### **Combined hormonal contraceptives**

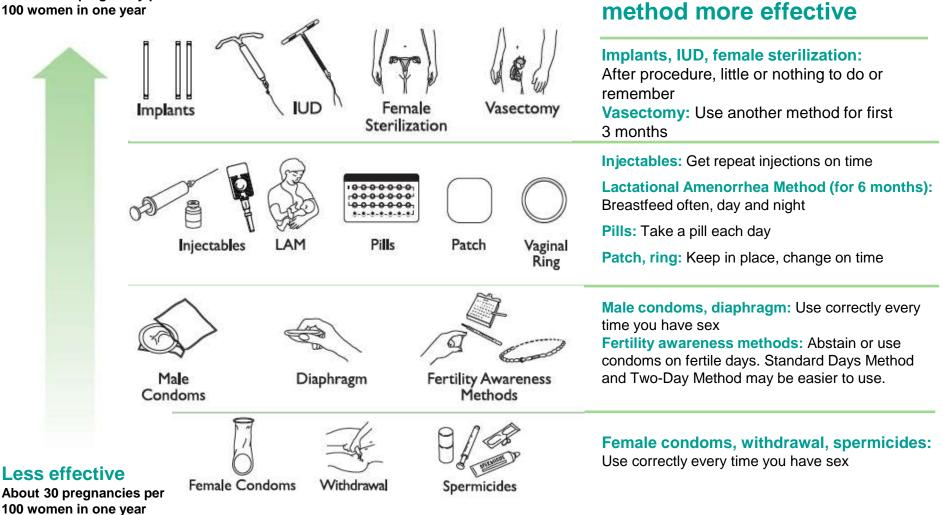
- 1. Combined oral contraceptives (COCs)
- 2. Combined injectable contraceptives (CICs)
- 3. Combined contraceptive patch
- 4. Combined contraceptive vaginal ring (CVR)

#### **Comparing Effectiveness of Family Planning Methods**

How to make your

#### **More effective**





# Combined oral contraceptive pills (COCS)





#### What are COCs? Traits and types

COCs are pills that contain low doses of 2 hormones, a progestin and an estrogen like the natural hormones progesterone and estrogen in a woman's body. They are also called "the Pill," low-dose combined pills, OCPs, and OCs.

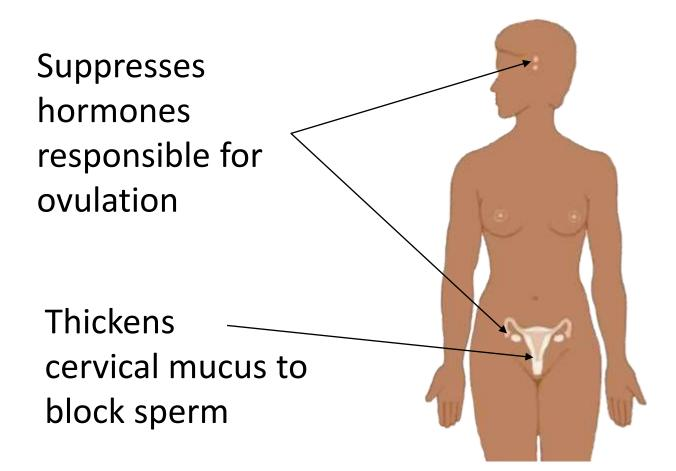
#### **Traits and types**

Content	Combination of two hormones: estrogen and progestin
Phasic	Monophasic, biphasic, triphasic
Dose	Low-dose: 30-35 μg of estrogen (common), 20 μg or less (rare in most places)
Dille per pack	21: all active pills (7-day break between packs)
Pills per pack	28: 21 active + 7 inactive pills (no break between packs)

Family Planning: A Global Handbook for Providers (3rd Edition, 2018)

Table adapted from Training Resource Package for Family Planning: https://www.fptraining.org/

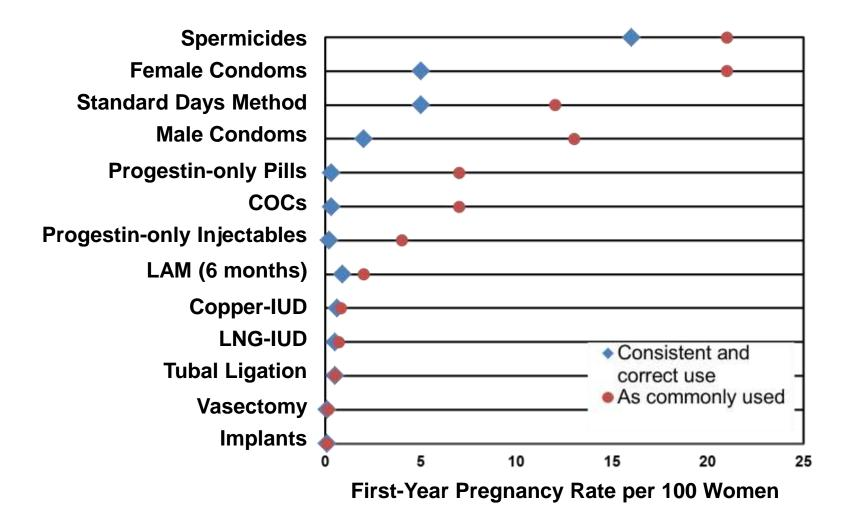
#### **COCs: Mechanism of action**



COCs have no effect on an existing pregnancy.

Adapted from Training Resource Package for Family Planning: https://www.fptraining.org/

#### **Combined oral contraceptives (COCs): Effectiveness**



## **COCs: Characteristics**

- Most women can safely use the pill
- Safe and more than 99% effective if used correctly
- Can be stopped at any time
- No delay in return to fertility
- Are controlled by the woman
- Do not interfere with sex
- Have health benefits

- Less effective when not used correctly (91%)
- Require taking a pill every day
- Do not provide protection from STIs/HIV
- Have side effects
- Have some health risks (rare)

## **COCs: Health benefits**

#### Menstrual

- Decreased amount of flow and fewer days of bleeding; no bleeding (less common)
- Regular, predictable menstrual cycles
- Reduced pain and cramps during menses
- Reduced pain at time of ovulation

#### Others

- Protection from Risks of pregnancy, ovarian cancer and endometrial cancer and symptomatic PID
- Reduced risk of ovarian cysts and iron-deficiency anemia
- Decreased symptoms of endometriosis (pelvic pain, irregular bleeding)
- Decreased symptoms of polycystic ovarian syndrome (irregular bleeding, acne, excess hair on face or body)

#### No overall increase in breast cancer risk for COC users

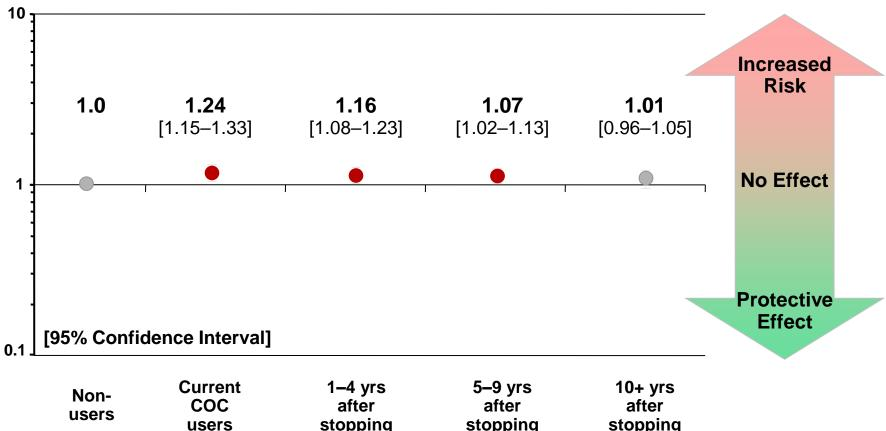
#### Analysis of a large number of studies:

- No overall increase in breast cancer risk among women who had ever used COCs
- Current use and use within past 10 years: very slight increase in risk
  - May be due to early diagnosis or accelerated growth of preexisting tumors

#### More recent study:

• No increase in breast cancer risk regardless of age, estrogen dose, ethnicity, or family history of breast cancer

## Relative risk for breast cancer among COC users and non-users

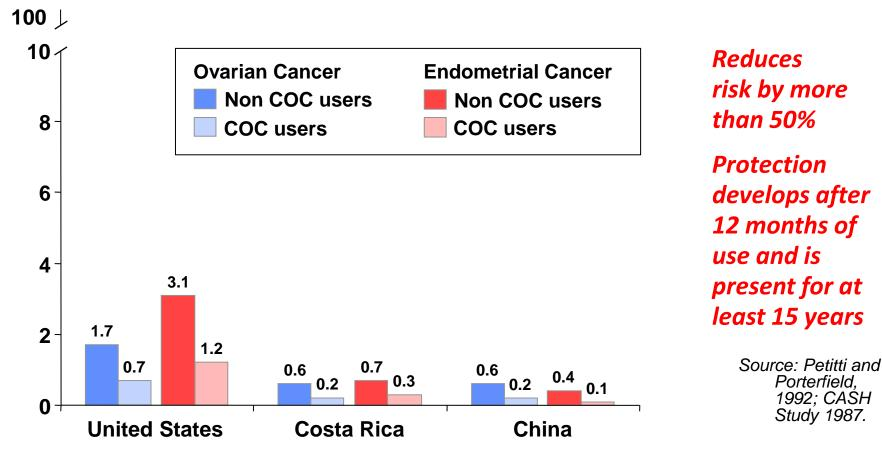


#### **Relative Risk Log Scale**

Adapted from Training Resource Package for Family Planning: https://www.fptraining.org/

## Protective effect of COC use on ovarian and endometrial cancer

Lifetime risk of acquiring ovarian or endometrial cancer after 8+ years of COC use Number per 100 women



## **COCs and cervical cancer**

- Cervical cancer is caused by certain types of human papillomavirus (HPV).
- Some increase in risk among women with HPV and others who use COCs more than 5 years.
  - Risk of cervical cancer goes back to baseline after 10 years of non-use
- Cervical cancer rates in women of reproductive age are low. Risk of cervical cancer at this age group is low compared to mortality and morbidities associated with pregnancy.

## COC users should follow the same cervical cancer screening schedule as other women.

## **COCs: Risk of blood clots is limited**

- COCs may slightly increase risk of blood clots:
  - Stroke

- Deep vein thrombosis
- Heart attack
   Pulmonary embolism
- Risk is concentrated among women who have additional risk factors, such as:
  - Hypertension
  - Diabetes
  - Smoking

#### Stop COCs immediately if a blood clot develops.

## **COC users and risk of blood clots**

#### Estimates of venous thromboembolism per 100,000 woman-years

	Incidence	Relative Risk
Young women in the general population	4–5	1
Low-dose COCs	12–20	3–4
High-dose COCs	24–50	6–10
Pregnant women	48–60	12

## Pregnancy presents a higher risk of blood clots than do COCs.

Adapted from Training Resource Package for Family Planning: https://www.fptraining.org/

#### **COC users and risk of heart attack**

#### Estimated number of heart attacks per million woman-years

Characteristic	Age 20-24	Age 30-34	Age 40-44
Healthy non-COC user	0.14	1.7	21.3
Healthy COC user	0.34	4.2	53.2
COC user who smokes	1.6	20.4	255
COC user with 个 BP	2.0	25.5	319

## **COC side effects**

- Nausea (upset stomach)- most common
- Changes in bleeding patterns (lighter, irregular, infrequent or no monthly bleeding)
- Mood changes or headaches
- Tender breasts
- Dizziness
- Slight weight gain or loss

### Many women do not have any side-effects. Side-effects often go away after a few months and are not harmful.

#### Who can use COCS

**Category 1 and 2 examples:** 

WHO Category	Conditions (selected examples)
Category 1	menarche to 39 yrs; nulliparous; endometriosis; endometrial or ovarian cancer; uterine fibroids; family history of breast cancer; varicose veins; irregular, heavy, or prolonged bleeding; anemia; STI/PID; hepatitis (chronic/carrier)
Category 2	≥40 yrs; breastfeeding ≥6 months postpartum; superficial venous thrombosis; dyslipidaemias without other cardiovascular risk factors; uncomplicated diabetes; cervical cancer; unexplained vaginal bleeding; undiagnosed breast mass

Adapted from Training Resource Package for Family Planning: https://www.fptraining.org/

#### Who should generally not use COCs

**Category 3 Examples:** 

WHO Category	Conditions (selected examples)
Category 3	<ul> <li>Postpartum:</li> <li>Breastfeeding between 6 weeks and 6 months</li> <li>Non-breastfeeding and less than 3 weeks if no additional risk factors for deep vein blood clots (VTE)</li> <li>Non-breastfeeding 3-6 weeks with additional risk of VTE</li> </ul>
	<ul> <li>Vascular conditions:</li> <li>Hypertension (history of or BP 140-159/90–99)</li> <li>Migraine without aura (older than 35 yrs)</li> </ul>
	<ul> <li>Gastrointestinal conditions:</li> <li>Symptomatic gall bladder disease (current and medically-treated)</li> </ul>
	<ul><li>Drug interactions:</li><li>Use of seizure medications or rifampicin or rifabutin</li></ul>

#### Who should not use COCs

**Category 4 Examples:** 

WHO Category	Conditions (selected examples)	
Category 4	Breastfeeding: <6 weeks postpartum	
<b>U</b> ,	Non-Breastfeeding: <3 weeks with risk factors for VTE	
	<b>Smoking:</b> ≥15 cigarettes/day and ≥ 35 yrs old	
	Vascular conditions: • Hypertension (≥160/≥100)	
	<ul> <li>Migraines with aura</li> </ul>	
	<ul> <li>Ischemic heart disease or stroke</li> </ul>	
	<ul> <li>Diabetes with vascular complications</li> </ul>	
	<ul> <li>Deep venous thrombosis (history or acute)</li> </ul>	
	<ul> <li>Pulmonary embolism (history or acute)</li> </ul>	
	Liver conditions:	
	Acute hepatitis	
	<ul> <li>Severe liver disease and most liver tumors</li> </ul>	
	Breast cancer: current or within 5 yrs	

### **COC use by women with HIV**

WHO Eligibility Criteria		
Condition	Category	
HIV-infected	1	
AIDS	1	
ARV therapy (which does not contain ritonavir)	2	
Ritonavir/ ritonavir- boosted PIs (as part of ARV regimen)	3	

- Women with HIV or AIDS can use without restrictions
- Women on ARVs can use COCs safely
- Should not be used by women who take medications for seizures or rifampacin or rifabutin for tuberculosis (may reduce effectiveness of COCs)
- Using low-dose COCs is appropriate
- Condom use should be encouraged in addition to COCs

#### COC use by postpartum women

WHO Eligibility Criteria		
Condition	Category	
Non- breastfeeding <3 weeks	3	
Breastfeeding <6 weeks	4	
Breastfeeding >6 weeks and < 6 months	3	
Breastfeeding ≥6 months	2	

- Non-breastfeeding women should not initiate COCs before 3 weeks postpartum (3-6 weeks postpartum with VTE risk factors)
- Breastfeeding women
  - Should not use COCs before
     6 weeks postpartum
  - Should not use COCs from
     6 weeks to 6 months postpartum unless no other method is available
  - Can generally initiate COCs at 6 months postpartum

## When to start COCs - 1

- Anytime you are reasonably certain the woman is not pregnant
- Pregnancy can be ruled out if the woman meets one of the following criteria:
  - Started monthly bleeding within the past 7 days
  - Is breastfeeding fully, has no menses and baby is less than 6 months old
  - Has abstained from intercourse since last menses or delivery
  - Had a baby in the past 4 weeks
  - Had a miscarriage or an abortion in the past 7 days
  - Is using a reliable contraceptive method consistently and correctly
- If none of the above apply, pregnancy can be ruled out by pregnancy test, pelvic exam, or waiting until next menses

## When to start COCs - 2

- If starting during the first 5 days of the menstrual cycle, no backup method needed
- After day 5 of her cycle, rule out pregnancy and use backup method for the next 7 days

#### • Postpartum

- Not breastfeeding: May start 3 to 6 weeks after giving birth, depending on presence of risk factors for blood clots
- **Breastfeeding**: May start 6 months after giving birth

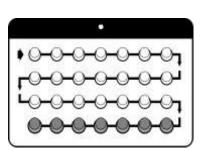
## When to start COCs - 3

#### • After miscarriage or abortion

- Immediately, if within 7 days after first- or second-trimester miscarriage or abortion, no backup method needed
- If more than 7 days after, rule out pregnancy, use backup method for 7 days
- Switching from hormonal method
  - May start immediately, no backup method needed (with injectables, initiate within reinjection window)
- Switching from non-hormonal method
  - If starting within 5 days of start of menstrual cycle, no backup method needed
  - If starting after day 5 of cycle, use backup method for 7 days
- After using emergency contraceptive pills
  - Initiate immediately after taking progestin-only ECPs, use backup method for 7 days
  - After taking ulipristal acetate (UPA) ECPs she can start or restart COCs on the 6<sup>th</sup> day after taking UPA EPs

#### How to take COCs


#### Take one pill each day, by mouth.



28-pill pack

#### If you use the 28-pill pack:

- No waiting between packs.
- Once you have finished all the pills in the pack, start new pack on the next day.



21-pill pack

#### If you use the 21-pill pack:

- 7 days of no pills
- Once you have finished all the pills in the pack, wait 7 days before starting new pack. For example: If you finish the old pack on Saturday, take the first pill of the new pack on the *following* Sunday.

#### Waiting too long between packs greatly increases risk of pregnancy.

Adapted from Training Resource Package for Family Planning: https://www.fptraining.org/

## **COCs: Missed pills instructions**

#### Miss 1 or 2 active pills in a row or start a pack 1 or 2 days late:

Always take a pill as soon as possible.

Continue to take one pill every day.

No need for additional protection.

#### Miss 3 or more active pills in a row or start a pack 3 or more days late:

• Take a pill as soon as possible, continue taking 1 pill each day, and use condoms or avoid sex for next 7 days. If she had sex in the past 5 days, she can consider ECPs.



#### **COCs: Correcting rumors and misconceptions** COCs:

- Do not build up in a woman's body. Women do not need a "rest" from taking COCs.
- Must be taken every day, whether or not a woman has sex that day.
- Do not make women infertile.
- Do not cause birth defects or multiple births.
- Do not change women's sexual behavior.
- Do not collect in the stomach. Instead, the pill dissolves each day.
- Do not disrupt an existing pregnancy.

#### **Management of COC side effects**

#### Counseling and reassurance are key.

Problem	Action/Management	
Ordinary headaches	Reassure client: usually diminish over time; take painkillers	If side effects persist and are unacceptable to client:
Nausea and vomiting	Take pills with food or at bedtime	if possible, switch pill formulations or switch to another method.
Breast tenderness	Recommend supportive bra; suggest pain reliever	

#### Management of COC side effects: Bleeding changes

Problem	Action/Ma	nagement
Irregular bleeding	Reassure client: reinforce correct pill taking and review missed pill instructions; ask about other drugs that may interact with COCs; administer short course of non-steroidal anti- inflammatory drugs	If side effects persist and are unacceptable to client: if possible, switch pill formulations or offer another method.
Amenorrhea	Reassure client: no medical treatment necessary.	

## When to return: Warning signs of rare COC complications

- Severe, constant pain in belly, chest, or legs
- Very bad headaches
- A bright spot in your vision before bad headaches
- Yellow skin or eyes

## Advise to stop taking COCs, use a backup method, and see a health care provider.

Adapted from Training Resource Package for Family Planning: https://www.fptraining.org/

## Problems that may require stopping COCs or switching to another method - 1


Problem	Action
Unexplained vaginal bleeding	<ul> <li>Refer or evaluate by history and pelvic exam</li> <li>Diagnose and treat as appropriate</li> <li>If an STI or PID is diagnosed, the client may continue using COCs during treatment</li> </ul>
Migraines	<ul> <li>If the client develops migraines with or without aura, or her migraine headaches worsen, stop COC use</li> <li>Help the client choose a method without estrogen</li> </ul>
Circumstances that keep her from walking for one week or more	<ul> <li>Tell the client she should:</li> <li>Tell her doctors she is using COCs</li> <li>Stop taking COCs and use a backup method</li> <li>Restart COCs 2 weeks after she can move about</li> </ul>


## Problems that may require stopping COCS or switching to another method - 2

Problem	Action
Starting treatment with anti- convulsants or rifampicin, rifabutin, or ritonavir	<ul> <li>These drugs make COCs less effective; COCs may make lamotrigine less effective.</li> <li>Advise the client to consider other contraceptive methods (except progestin-only pills).</li> </ul>
Blood clots, heart or liver disease, stroke, or breast cancer	<ul> <li>Tell the client to stop COC use</li> <li>Give the client a backup method to use</li> <li>Refer for diagnosis and care</li> </ul>
Suspected pregnancy	<ul> <li>Assess for pregnancy</li> <li>If confirmed, tell the client to stop taking COCs</li> <li>There are no known risks to a fetus conceived while a woman is taking COCs</li> </ul>

## **COCs: Summary**

- Safe for almost all women
- Effective if used consistently and correctly
- Fertility returns without a delay
- Screening and counseling are essential





Adapted from Training Resource Package for Family Planning: https://www.fptraining.org/

## **Combined injectable contraceptives** (monthly injectables)





## What are monthly injectables?

• Monthly injectables or combined injectable contraceptives contain 2 hormones, a progestin and an estrogen, like the natural hormones progesterone and estrogen in a woman's body.

(Combined oral contraceptives also contain these 2 types of hormones.)

• They are also called combined injectable contraceptives, CICs, the injection.

#### They are available as:

- 1. Medroxyprogesterone acetate (MPA) 25mg + estradiol cypionate Cyclofem, Ciclofemina, Ciclofem, Cyclo-Provera, Lunella, Lunelle, Novafem, Feminena
- 2. Norethisterone enanthate (NET-EN) 50 mg + estradiol valerate Mesigyna, Norigynon

# Monthly injectables: Mechanism of action and effectiveness

#### Mechanism of action

• Like COCs, monthly injectables work primarily by preventing the release of eggs from the ovaries (ovulation).

#### Effectiveness

- As commonly used, about 3 pregnancies per 100 women using monthly injectables over the first year. This means that 97 of every 100 women using injectables will not become pregnant.
- Less than 1 pregnancy per 100 women using monthly injectables over the first year (5 per 10,000 women), when women receive their injections on time.

## **Characteristics of monthly injectables**

#### COCs:

- Do not require daily action by the user
- Can be used privately
- Injections can be stopped at any time
- Good for spacing births

- Slightly delayed return to fertility (An average of about 5 months, one month longer than with most other methods)
- No protection against sexually transmitted infections or HIV

# Monthly injectables: Differences from progestin-only injectables

Compared to progestin-only injectables DMPA or NET-EN, monthly injectables:

- Contain estrogen as well progestins, that is, combined methods.
- Contain less progestin
- More regular bleeding, fewer bleeding disturbances.
- Require a monthly injection, whereas NET-EN is injected every 2 months and DMPA, every 3 months..

## Monthly injectables: Side effects

- Changes in bleeding patterns
  - Lighter bleeding, fewer days of bleeding
  - Irregular bleeding
  - Infrequent bleeding
  - Prolonged bleeding
  - Amenorrhea (no monthly bleed)
- Weight gain
- Headaches
- Dizziness
- Breast tenderness

Bleeding changes are normal and not harmful.

# Monthly injectables: Health risks and benefits

- Safe and suitable for nearly all women
- Long-term studies are limited
- Benefits and risks similar to those of COCs
  - Less effect on blood pressure, blood clotting, lipid metabolism, and liver function



# Who can and cannot use monthly injectables

Nearly all women can use monthly injectables safely and effectively, including women who:

- Have or have not had children
- Are married or are not married
- Are of any age, including adolescents and women over 40 years old
- Have just had an abortion or miscarriage
- Smoke any number of cigarettes daily and are under 35 years old

- Smoke fewer than 15 cigarettes daily and are over 35 years old
- Have anemia now or had anemia in the past
- Have varicose veins
- Are living with HIV, whether or not on antiretroviral therapy

## When to start monthly injectables - 1

A woman can start injectables any time she wants if it is reasonably certain she is not pregnant (use the Pregnancy Checklist). There is no need for pregnancy test, any blood tests, other routine laboratory tests, pelvic examination, cervical screening or breast examination.

#### Having monthly bleeding:

- Within 7 days after the start of monthly bleeding, it can be assumed she is not pregnant. Start injection and no need for a backup method.
- If after 7 days after the start of her monthly bleeding, rule out pregnancy before giving injection, use a backup method for 7 days.

## When to start monthly injectables - 2

#### **Postpartum:**

- If breastfeeding fully or nearly fully: wait 6 months
- If breastfeeding partially: wait 6 weeks
- If not breastfeeding: anytime within 4 weeks after delivery on days 21-28 (if additional risk for VTE, wait until 6 weeks), no need for backup (after 4 weeks, rule out pregnancy and use backup methods for 7 days).

After miscarriage or abortion: anytime within 7 days (after day 7 rule out pregnancy and use a backup method for 7 days).

When switching from another method: start immediately if reasonably certain she is not pregnant. No need for a backup method. If switching from another injectable, give the new injectable when the repeat injection would have been given.

## When to start monthly injectables - 3

#### After taking emergency contraceptive pills (ECPs):

- Progestin-only or combined ECPs:
  - Start or restart injectables on same day as taking the ECPs or anytime after ruling out pregnancy. Use a backup method for 7 days after the injection.
- After taking ulipristal acetate (UPA) ECPs:
  - Start or restart injectables on the 6<sup>th</sup> day after taking UPA-ECPs or anytime after the 6<sup>th</sup> day after ruling out pregnancy. Use a back up method from the day of taking UPA-ECPs until 7 days after the injection.

# Monthly injectables: Managing late injections

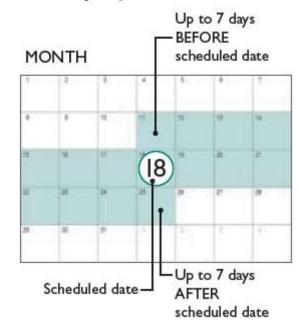
#### Less than 7 days late for a repeat injection:

• Give next injection. No need for tests, evaluation, or a backup method.

#### More than 7 days:

- Give next injection if she has not had sex 7 days after the injection was due or she has used a backup method or taken ECPs if she had. Use a backup method for 7 days after the injection.
- If not, rule out pregnancy before giving the next injection.

When a Woman Can Have Her Next Injection of a Monthly Injectable



# Monthly injectables: Correcting misconceptions

#### Monthly injectables:

- Can stop monthly bleeding, but this is not harmful; blood does not build up inside the woman
- Do not make women infertile
- Do not cause early menopause
- Do not cause birth defects or multiple births
- Do not cause itching
- Do not change women's sexual behaviour

#### Monthly injectables: Management of side effects

Problem	Action/Management
Irregular bleeding	<ul> <li>Reassure her that many women using monthly injectables experience irregular bleeding. It is not harmful and usually becomes less or stops after the first few months of use.</li> </ul>
	<ul> <li>For modest short-term relief, suggest 800 mg ibuprofen 3 times daily after meals for 5 days, or other nonsteroidal anti-inflammatory drug (NSAID), beginning when irregular bleeding starts.</li> </ul>
Heavy or prolonged bleeding	<ul> <li>Reassure; suggest NSAID beginning when heavy bleeding.</li> <li>To help prevent anemia, suggest iron tablets and tell her eating of foods containing iron.</li> </ul>
No monthly bleeding	<ul> <li>Reassure, this not harmful. It is similar to not having monthly bleeding during pregnancy. She is not pregnant or infertile. Blood is not building up inside her.</li> </ul>

#### Monthly injectables: Management of side effects

Problem	Action/Management
Weight gain	<ul> <li>Review diet and counsel as needed.</li> </ul>
Ordinary headaches (nonmigrainous)	<ul> <li>Reassure and suggest pain relievers; evaluate headaches that worsened after starting injectables.</li> </ul>
Breast tenderness	<ul> <li>Recommend that she wear a supportive bra (including during strenuous activity and sleep).</li> </ul>
	<ul> <li>Try hot or cold compresses.</li> </ul>
	<ul> <li>Suggest aspirin (325–650 mg), ibuprofen (200–400 mg), paracetamol (325–1000 mg), or other pain reliever.</li> </ul>
	<ul> <li>Consider locally available remedies.</li> </ul>
Dizziness	<ul> <li>Consider locally available remedies.</li> </ul>

# Monthly injectables: New problems that may require switching methods

Problem	Action/Management
Unexplained vaginal bleeding (that suggests a medical condition not related to the method)	<ul> <li>Refer or evaluate by history and pelvic examination. Diagnose and treat as appropriate.</li> <li>She can continue using monthly injectables while her condition is being evaluated.</li> <li>If bleeding is caused by sexually transmitted infection or pelvic inflammatory disease, she can continue using monthly</li> </ul>
	injectables during treatment.
Migraine headaches	<ul> <li>Regardless of her age, a woman who develops migraine headaches, with or without aura, or whose migraine headaches become worse while using monthly injectables, should stop using injectables.</li> </ul>
	<ul> <li>Help her choose a method without estrogen.</li> <li>Combined bormonal methods, including monthly.</li> </ul>
Starting treatment with lamotrigine	<ul> <li>Combined hormonal methods, including monthly injectables, can make lamotrigine less effective. Unless she can use a different medication for seizures than lamotrigine, help her choose a method without estrogen.</li> </ul>

# Monthly injectables: New problems that may require switching methods

Problem	Action/Management
Circumstances that will keep her from walking for one week or more	<ul> <li>If she will be unable to move about for several weeks, she should:</li> <li>Tell her doctors that she is using monthly injectables.</li> <li>Stop injections one month before scheduled surgery, if possible, and use a backup method during this period.</li> <li>Restart monthly injectables 2 weeks after she can move about again.</li> </ul>
Certain serious health conditions including suspected heart or liver disease	<ul> <li>Do not give the next injection.</li> <li>Give her a backup method to use until the condition is evaluated.</li> <li>Refer for diagnosis and care if not already under care.</li> </ul>
Suspected pregnancy	<ul> <li>Assess for pregnancy.</li> <li>Stop injections if pregnancy is confirmed.</li> <li>There are no known risks to a fetus conceived while a woman is using injectables</li> </ul>

Family Planning: A Global Handbook for Providers (3rd Edition, 2018)

## Monthly injectables: summary

- Safe for almost all women
- Effective if used consistently and correctly Coming back every 4 weeks is important for greatest effectiveness.
- Injection can be as much as 7 days early or late.
- Screening and counseling are essential

# **Combined patch**



## What is the combined patch?

- A small, thin, square of flexible plastic worn on the body.
- Continuously releases 2 hormones, a progestin and an estrogen which are like the natural hormones progesterone and estrogen in a woman's body, directly through the skin into the bloodstream.
- Also called Ortho Evra and Evra.



## **Combined patch: Mechanism of action**

- Works primarily by preventing the release of eggs from the ovaries (ovulation).
- The woman puts on a new patch every week for 3 weeks, then no patch for the fourth week. During this fourth week the woman will have monthly bleeding.
- No delay in return of fertility after patch use is stopped.
- Does not provide protection against sexually transmitted infections.

## **Combined patch: Effectiveness**

- As commonly used, about 7 pregnancies per 100 women using the combined patch over the first year. That is, 93 of every 100 women using the combined patch will not become pregnant.
- When no mistakes are made with use of the patch, less than 1 pregnancy per 100 women using a patch over the first year (3 per 1,000 women).
- Pregnancy rates may be slightly higher among women weighing 90 kg or more.

## **Combined patch: Side effects**

- Skin irritation or rash where the patch is applied
- Changes in bleeding patterns:
  - Lighter bleeding and fewer days of bleeding
  - Irregular bleeding
  - Prolonged bleeding
  - No monthly bleeding
- Headaches
- Nausea

- Vomiting
- Breast tenderness and pain
- Abdominal pain
- Flu symptoms/upper respiratory infection
- Irritation, redness, or inflammation of the vagina (vaginitis)

#### **Combined patch: Known health benefits** and health risks

• Long-term studies of the patch are limited, but researchers expect that its health benefits and risks are like those of combined oral contraceptives.

# Combined patch: Who can start and when to start

 Medical eligibility criteria guidelines for when to start and helping continuing users for the combined patch are the same as for combined oral contraceptives and the combined vaginal ring.

# Combined patch: Late replacement or removal, or patch comes off - 1

Forgot to apply a new patch after the 7-day patch-free interval or late changing patch at the end of week 1 or 2:

- Apply a new patch as soon as possible and keep the same patchchange day.
- If late by only 1 or 2 days (48 hours or less), there is no need for a backup method.
- If more than 2 days late (more than 48 hours), use a backup method for the first 7 days of patch use. The new patch will begin a new 4week patch cycle, and this day of the week will become the new patch-change day.
- If more than 2 days late and unprotected sex occurred in the past 5 days, consider taking emergency contraceptive pills.

# Combined patch: Late replacement or removal, or patch comes off - 2

#### Late taking off the patch at the end of week 3:

- Remove the patch.
- Start the next cycle on the usual patch-change day.
- No need for a backup method..

The patch came off and was off for less than 2 days (48 hours or less):

- Apply a new patch as soon as possible. (The same patch can be re-used if it was off less than 24 hours.)
- No need for a backup method.
- Keep the same patch change day.

# Combined patch: Late replacement or removal, or patch comes off - 3

# The patch came off and was off for more than 2 days (more than 48 hours):

- Apply a new patch as soon as possible, use a backup method for the next 7 days and keep the same patch-change day.
- If during week 3, skip the patch-free week and start a new patch immediately after week 3. If a new patch cannot be started immediately, use a backup method and keep using it through the first 7 days of patch use.
- If during week one and unprotected sex occurred in the past 5 days, consider taking emergency contraceptive pills.

#### **Combined patch: summary**

- Health benefits and risks are like those of combined oral contraceptives.
- Replace each patch on time for greatest effectiveness.
- No delay in return of fertility after patch use is stopped.
- Screening and counseling are essential

# Combined vaginal ring



## What is the combined vaginal ring?

- A flexible ring that a woman places in her vagina.
- Continuously releases 2 hormones, a progestin and an estrogen which are like the natural hormones progesterone and estrogen in a woman's body, from inside the ring.

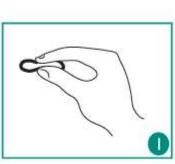


- Hormones are absorbed through the wall of the vagina directly into the bloodstream.
- Also called NuvaRing

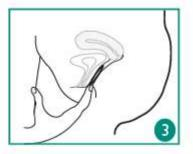
# **Combined vaginal ring: Mechanism of action**

- Works primarily by preventing the release of eggs from the ovaries (ovulation).
- The woman leaves the ring in her vagina for 3 weeks, then removes it for the fourth week. During this fourth week the woman will have monthly bleeding.
- No delay in the return of fertility after ring use is stopped.
- No protection against sexually transmitted infections.









#### **Combined vaginal ring: Effectiveness**

- Depends on the user. Risk of pregnancy is greatest when a woman is late to start a new ring.
- As commonly used, about 7 pregnancies per 100 women using the combined vaginal ring over the first year. That is, 93 of every 100 women using the combined vaginal ring will not become pregnant.
- When no mistakes are made with use of the combined vaginal ring, less than 1 pregnancy per 100 women using the combined vaginal ring over the first year (3 per 1,000 women).

### **Combined vaginal ring: Side effects**

- Changes in bleeding patterns, including:
  - Lighter bleeding and fewer days of bleeding
  - Irregular bleeding
  - Infrequent bleeding
  - Prolonged bleeding
  - No monthly bleeding
- Headaches
- Irritation, redness, or inflammation of the vagina (vaginitis)
- White vaginal discharge

# Combined vaginal ring: Known health benefits and health risks

- •Long-term studies of the vaginal ring are limited.
- Researchers expect that its health benefits and risks are like those of combined oral contraceptives.
- Evidence to date has not shown adverse effects.

# **Combined vaginal ring: Who can start and when to start**

 Medical eligibility criteria, guidelines for when to start, and helping continuing users for the combined ring are the same as for combined oral contraceptives and the combined patch.

#### Combined vaginal ring: Late replacement or removal - 1

#### Left ring out for 48 hours or less during weeks 1 through 3:

• Put the ring back in as soon as possible, no need for a backup method.

#### Left ring out for more than 48 hours during weeks 1 or 2:

- Put the ring back in as soon as possible and use a backup method for the next 7 days.
- If the ring was left out for more than 48 hours in the first week and unprotected sex occurred in the previous 5 days, consider taking emergency contraceptive pills.

#### Left ring out for more than 48 hours during week 3:

- Put the ring back in as soon as possible and use a backup method for the next 7 days.
- Start a new ring at the end of the third week and skip the ring-free week. If unable to start the new ring at the end of the third week, use a backup method and keep using it through the first 7 days after starting a new ring.

#### Combined vaginal ring: Late replacement or removal - 2

#### Forgot to insert a new ring at beginning of the cycle:

- Insert a new ring as soon as possible. If late by only 1 or 2 days (48 hours or less), that is, the ring is left out no longer than 9 days in a row, no need for a backup method. Keep the same ring removal day.
- If the new ring is inserted more than 2 days (more than 48 hours) late, that is, the ring is left out 10 days or more in a row, use a backup method for the first 7 days of ring use.
- If unprotected sex occurred in the past 5 days, consider taking emergency contraceptive pills.

#### Kept ring in longer than 3 weeks:

- If the same ring is used for up to 28 days (4 weeks), no backup method is needed. She can take a ring-free week or start a new ring immediately.
- If the same ring is used for 28 to 35 days (more than 4 weeks but less than 5 weeks), insert a new ring and skip the ring-free week. No backup method is needed.

### **Combined vaginal ring: summary**

- Health benefits and risks are like those of combined oral contraceptives.
- Start each new ring on time for greatest effectiveness.
- No delay in return of fertility after patch use is stopped.
- Screening and counseling are essential

#### Pregnancy Checklist

Ask the client questions 1–6. As soon as the client answers "yes" to *any question*, stop and follow the instructions below.

NO		YES
	Did your last monthly bleeding start within the past 7 days?*	
	2 Have you abstained from sexual intercourse since your last monthly bleeding, delivery, abortion, or miscarriage?	
	3 Have you been using a reliable contraceptive method consistently and correctly since your last monthly bleeding, delivery, abortion, or miscarriage?	
	Have you had a baby in the last 4 weeks?	
	5 Did you have a baby less than 6 months ago, are you fully or nearly-fully breastfeeding, and have you had no monthly bleeding since then?	
	6 Have you had a miscarriage or abortion in the past 7 days?*	

If the client is planning to use a copper-bearing IUD, the 7-day window is expanded to 12 days.

If the client answered NO to all of the questions, pregnancy cannot be ruled out using the checklist.

Rule out pregnancy by other means. If the client answered YES to at least one of the questions, you can be reasonably sure she is not pregnant.

# Acknowledgement


This training presentation was adapted from the following resources:


- Training Resource Package for Family Planning <u>https://www.fptraining.org/</u>
- World Health Organization Department of Reproductive Health and Research (WHO/RHR) and Johns Hopkins Bloomberg School of Public Health/Center for Communication Programs (CCP), Knowledge for Health Project. Family Planning: A Global Handbook for Providers (2018 update). Baltimore and Geneva: CCP and WHO; 2018. Available from:


https://www.fphandbook.org/

## **Additional resources**

- WHO Medical Eligibility Criteria (MEC) for Contraceptive Use, Fifth edition. WHO, 2015. Available from: <u>https://www.who.int/publications/</u> i/item/9789241549158
- WHO Selected Practice
  Recommendations for
  Contraceptive Use (3rd edition
  2016). WHO, 2016. Available from:
  <a href="https://www.who.int/publications">https://www.who.int/publications</a>
  /i/item/9789241565400
- Implementation Guide for the Medical Eligibility Criteria and Selected Practice Recommendations for Contraceptive Use Guidelines. WHO, 2018. Available from: http://apps.who.int/iris/bitstream /handle/10665/272758/97892415 13579-eng.pdf?ua=1







• For all the latest publications on contraception visit: <u>https://www.who.int/health-topics/contraception</u>